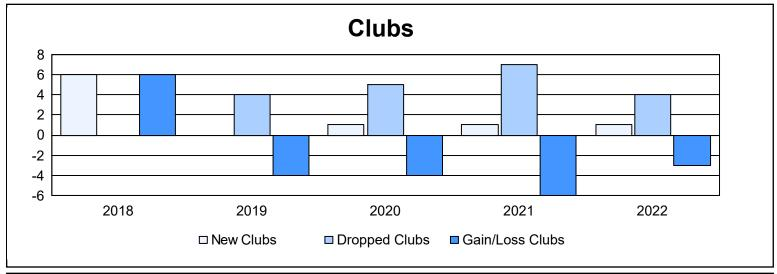
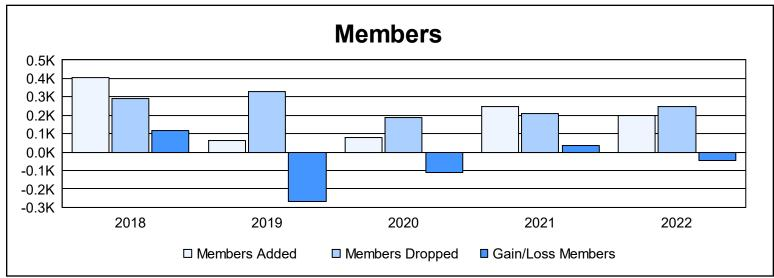
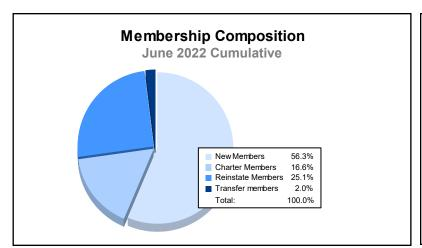
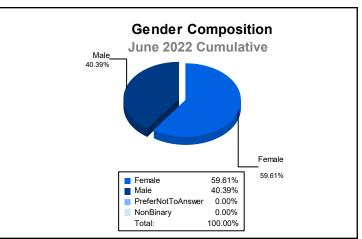
District O 1 As of June 2022 Cumulative

Year	New Clubs	Dropped Clubs	Gain/ Loss Clubs	New Members	Charter Members	Reinstate Members	Transfer Members	Total Member Added	Total Members Dropped	Gain/ Loss Members
2017-2018	6	0	6	241	140	22	4	407	291	116
2018-2019	0	4	-4	49	2	2	9	62	330	-268
2019-2020	1	5	-4	39	22	14	2	77	189	-112
2020-2021	1	7	-6	193	45	6	3	247	211	36
2021-2022	1	4	-3	112	33	50	4	199	247	-48
Average	2	4	-2	127	48	19	4	198	254	-55









MBR0065 Page 2 of 2 4/10/2023 8:12:46AM